



FY 2022-23 ADOPTED BUDGET

TRUST MEMBERS



Dr. Maggie Labarta Chair Gubernatorial Appointee



Tina Certain Vice Chair School Board Member



Lee Pinkoson Treasurer Gubernatorial Appointee



Hon. Denise R. Ferrero Circuit Judge



Shane Andrew Superintendent Alachua County Public Schools



Dr. Nancy Hardt Gubernatorial Appointee



Dr. Karen Cole-Smith Gubernatorial Appointee



Dr. Patricia Snyder Gubernatorial Appointee



Ken Cornell Alachua Board of County Commissioners



Cheryl Twombly Community Development Administrator Department of Children & Families



Kristy Goldwire Acting Executive Director Acting Secretary

TABLE OF CONTENTS

BUDGET TRANSMITTAL LETTER	
ALACHUA COUNTY DEMOGRAPHIC SNAPSHOT	5
HISTORY OF THE CHILDREN'S TRUST OF ALACHUA COUNTY	6
MISSION, VISION, AND GUIDING PRINCIPLES	7
ORGANIZATIONAL CHART	8
BUDGETED POSITIONS	9
PLANNING PROCESS	
GOALS AND INDICATORSSTRATEGIES	
FINANCIAL OVERVIEW	
FINANCIAL ORGANIZATION FUND STRUCTURE FINANICIAL POLICIES INVESTMENT POLICIES	
BUDGET OVERVIEW	
BUDGET FORMAT ALL FUNDS OVERVIEW	
REVENUES	19
REVENUES (ALL FUNDS) DR-420 CERTIFICATE OF TAXABLE VALUE	
EXPENDITURES	
EXPENDITURES BY OBJECT (ALL FUNDS) EXPENDITURES BY FUNCTION (ALL FUNDS)	
COMPREHENSIVE BUDGET – SUMMARY OF ALL FUNDS	
BUDGET CALENDAR	
APPENDIX A – PROGRAM FUNDING	

(PAGE INTENTIONALLY LEFT BLANK)



Children's Trust of Alachua County

802 NW 5th Ave, Suite 100 P.O. Box 5669 Gainesville, FL 32627 (352) 374-1830

BOARD MEMBERS

Dr. Margarita Labarta Chair Gubernatorial Appointee

Tina Certain Vice Chair School Board Member

Lee Pinkoson Treasurer Gubernatorial Appointee

Shane Andrew Superintendent Alachua County Public Schools

Dr. Karen Cole-Smith Gubernatorial Appointee

Ken Cornell *County Commissioner*

Hon. Denise R. Ferrero *Circuit Judge*

Dr. Nancy Hardt Gubernatorial Appointee

Dr. Patricia Snyder Gubernatorial Appointee

Cheryl Twombly Community Development Administrator Department of Children and Families

> Kristy Goldwire, MSW Acting Executive Director Acting Secretary to the Board

September 12, 2022

Honorable Members of the Children's Trust of Alachua County

Re: Fiscal Year 2023 Proposed Millage and Tentative Budget

In accordance with Florida Statutes, Chapters 125 and 200, and Chapter 26 of the Alachua County Code of Ordinances, I present to you the Proposed Millage and Tentative Budget for Fiscal Year 2023.

The FY23 Budget totals \$14,224,943, an increase of 52% over the FY22 Amended Budget. The budget supports the recommendations provided by the original needs' assessment performed on behalf of the Children's Services Advisory Board, the Technical Advisory Committee, the "Ensuring Youth Thrive" Report by the Youth Development Research - Practice Partnership, and the Strengths and Gaps Analysis conducted by the Community Foundation of North Central Florida.

The FY23 Budget reflects continued funding of the providers that have demonstrated a quantitative ability to provide results that align with our goals. Additionally, funds in each goal category have been allocated to be distributed in accordance with results of the strategic plan initiative currently underway. Due to the success of the programs currently identified, a staffing increase of two qualified individuals has been authorized within the Finance & Administration Department. The Budget has been developed to link funding with the Trust's desired goals while remaining flexible enough to respond to changing circumstances.

The FY23 Budget includes the Trust's Mission, Vision, and Guiding Principles, Population-Level Results and Indicators, a budget summary by function and object, details for each fund, and an organizational chart with the staff positions proposed for Fiscal Year 2023.

A summary of the major components of the FY23 Budget is included below:

REVENUES

Ad Valorem Taxes

The budget continues to fund the Trust's operations. The Trust recommends adoption the roll-back rate of 0.4612 mills in lieu of the allowed 0.500 mills. The roll-back rate allows the Trust to continue to fund critical programs for FY23 while maintaining FY22 dollars.

Current Year Allowable Operating Millage Rate	Proposed Current Year Roll-back Rate
0.500 Mills	0.4612 Mills
\$9,603,907.00	\$8,858,643.00

A savings to taxpayers of \$745,264.00, the budget assumes a collection rate of 95% of the certified taxable value as required by F.S. 200.065.

Interest

The FY23 budget reduces the interest revenue from \$6,800 to \$5,000, due to continued low interest rates.

Contributions from Private Sources

The CTAC will continue to receive funding from the Pritzker Children's Initiative (PCI). However, this is the final year of the Pritzker Grant. The funds were reduced by half to \$41,776. CTAC will continue to allocate funds to PCI initiatives and will propose to absorb the full costs of the PCI initiatives and staff in FY2024.

EXPENSES

Grants and Aid

Grants and Aid increased by \$1,316,747. The increase is due to Board approved changes to TeensWorks Alachua, summer, and afterschool programming.

Personal Services

The FY23 Budget will show significant increases in Personal Services to reflect two new FTEs and a vacant finance position. We anticipate an increase of \$300,000 to cover the costs of salaries and benefits. In addition, this factors in a 4% annual increase for all current employees and an 8% increase in current health benefit premiums. At the Board's direction, the percentage was increased from 4 to 8 in an effort to alleviate some of the inflation impact to employees.

Operational Expenses

The FY23 Budget remains relatively unchanged. This covers the cost of accounting services, legal services, local travel, rent and building expenses, rental for board meetings, promotional activities, public meeting notices, and the TRIM process.

Reserves for Capital

CTAC currently has \$1,000,000 set aside for purchase or construction of a permanent location. At the Board's direction, an additional \$1,000,000 will be set aside for FY23.

According to the Government Finance Officers Association (GFOA), budgets that meet the highest standards and receive the Distinguished Budget Award serve as an effective Policy Document, Financial Plan, Operations Guide, and Communications Device. As the Children's Trust of Alachua County develops both its internal capacity and provider community capacity, the Trust's budget and budget process will continue to develop as it strives to meet the highest standards of transparency and accountability.

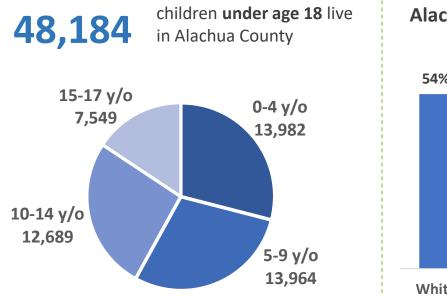
Sincerely,

Joh ane

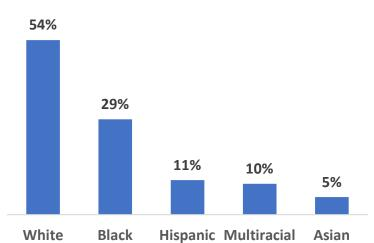
Kristy Goldwire Acting Executive Director

Demographics of Children in Alachua County





Alachua County Children by Race



19% of children live in households below the federal poverty level





49% of school children are economically disadvantaged



55% of children are ready at kindergarten entry



87% of high school students graduate within four years.

HISTORY OF THE CHILDREN'S TRUST OF ALACHUA COUNTY

The Campaign for the Children's Trust of Alachua County started as a grassroots movement made up of parents, grandparents, child advocates, and local activists. They knew in their hearts there was more our community could do to support our local children. Local data collected and shared by experts who serve children and youth in Alachua County supported those citizens' beliefs and lived experiences.

As early as 2002, the idea of creating a Children's Services Council (CSC) in Alachua County was being considered. None of those early efforts gained sufficient momentum to move forward. By 2015, however, certain projects helped crystalize the concept of a CSC. Community members, leaders, and stakeholders, including the Alachua County Board of County Commissioners (BoCC), the Greater Gainesville Chamber of Commerce, the University of Florida, Santa Fe College, the Alachua County Children's Alliance, United Way, Partnership for Strong Families, and the Alachua County Public Schools, began to revisit the idea. These citizens and organizations hosted many community input sessions and public meetings to discuss the path forward.

In 2016, the BoCC contracted with the Well Florida Council (wellflorida.org) to conduct a children's needs assessment, with a focus on children prenatal to 5 years old. The BoCC also voted to establish a dependent Children's Services Advisory Board (CSAB). The CSAB was tasked with recommending innovative and creative programs to serve young children, gather data, consult with existing programs, and ultimately make a recommendation to the BoCC regarding the advisability of creating an independent CSC in Alachua County.

The Campaign for the Children's Trust of Alachua County conducted polling to ascertain the level of commitment from the community. That polling showed residents supported the initiative, with local voters perceiving literacy, afterschool learning, nutrition, and vocational opportunities as the most important things which could be funded, with early learning and return on investment messages receiving the strongest support. In February 2018, the BoCC unanimously voted to move forward with a voter referendum to create and fund the Children's Trust of Alachua County.

Through these efforts, the Children's Trust of Alachua County was established according to Section 125.901 Florida Statutes and Alachua County Ordinance 18-08. In November 2018, the voters approved the Trust referendum by over 61% of the votes. As a Special Independent District with taxing authority, the Trust can levy up to .5 mil, resulting in annual estimated revenues over \$8,000,000.



MISSION, VISION, AND GUIDING PRINCIPLES

MISSION STATEMENT

The Children's Trust of Alachua County funds and supports a coordinated system of community services that allows all youth and their families to thrive.

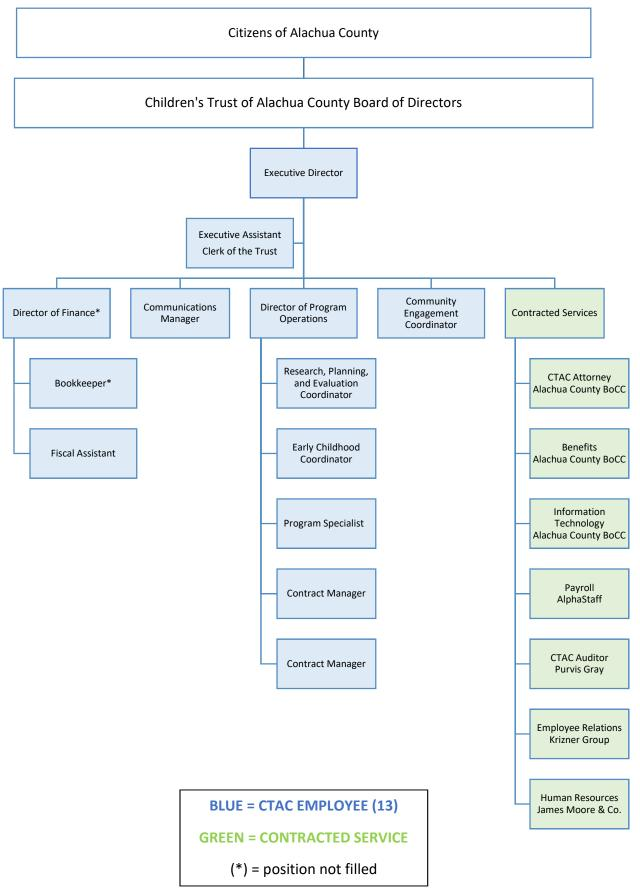
VISION STATEMENT

Facilitate equitable access and opportunities for all children and families in Alachua County to ensure every child reaches their maximum potential.

GUIDING PRINCIPLES

Guiding Principles are utilized within organizations as a method to align behaviors, guide decision-making, and provide consistency with the Trust's Board values. The Trust's Board and stakeholders identified the following guiding principles:

- 1. Initiatives should ensure accessibility to universal supports for all children 0 to 18 and their families; targeted supports for those who need additional help; and place-based supports for those with the greatest need.
- 2. Innovative initiatives should be funded that coordinate comprehensive systems of support and delivers those supports in collaborative ways that allows the Trust to achieve collective impact.
- 3. Initiatives shall be evaluated based on its ability to ultimately impact all children, directly or indirectly, with a priority for long-term continual return on investment.
- 4. Initiatives must be measurable with priority given to a comprehensive system of supports that provide for prevention, timely intervention, and services that strengthen families and produce achievable results.
- 5. Initiatives must be aligned to a documented gap or need.
- 6. Funds will be invested, and initiatives will be prioritized based on the highest educational, social, or emotional outcome value.
- 7. Initiatives will be evaluated in an open, transparent, and competitive manner in order to ensure equitable results and confidence in the process.
- 8. The Trust values fiscal and operational accountability and will fund partners in a manner that rewards efficiencies, takes advantage of economies of scale, and maximizes services to children or family members/support members in order to meet the needs of educational, social, emotional, and/or physical health.
- 9. The complete portfolio of Trust investments shall be reviewed to ensure that Alachua County children and families have equitable access to services that will work to increase racial equity.
- 10. Prior to any funding decision, the direct impact on children must be the primary consideration.



BUDGETED POSITIONS

FTE's as of September 30

Position	Fund	2020-2021 Budget	2021-2022 Budget	2022-2023 Budget
Executive Director	GENERAL	1	1	1
Executive Assistant	GENERAL	1	1	1
Communications Manager	GENERAL	1	1	1
Community Engagement Coordinator	GENERAL	1	1	1
Director of Finance	GENERAL	1	0	1
Bookkeeper	GENERAL	-	-	1
Fiscal Assistant	GENERAL	1	1	1
Director of Program Operations	GENERAL	1	1	1
Contract Manager	GENERAL	2	2	2
Program Specialist	GENERAL	-	-	1
Research, Planning, & Evaluation Coordinator	GENERAL	1	1	1
PCI Early Childhood Coordinator	SPECIAL	1	1	1
Total FTE's		11	10	13

PLANNING PROCESS

In January 2022, the Trust initiated a planning process beginning with a Board Retreat in February 2022. Within this retreat the Board had an opportunity to reflect on the Trust's accomplishments to date and desired future achievements. Board members articulated their vision of how the Trust would deliver on its commitment to improve the lives of children and earn reauthorization¹. The Board identified the need for information to effectively plan as well as to determine whether the Trust is successfully carrying out its mission. At this retreat the Board also endorsed the idea of a strategic planning process.

During the March 2022 Board meeting the Board authorized the creation of a Steering Committee to lead the strategic planning process. This process would leverage data already available as well as gaining community input (i.e., families, providers, and youth). The first phase of the strategic planning process includes implementing a county-wide listening effort. Through a competitive procurement process, the Trust selected a vendor to help facilitate the *"Listening Project"*. Listening sessions and other data collection activities will occur between September and January 2023. Findings will be shared and initial communication efforts will take place between March and June 2023. Results gleaned from the Listening Project along with a compilation of community level indicators will be used to develop a strategic plan articulating a strategic direction, funding priorities, and key indicators. The Steering Committee will help to lead this process and membership is inclusive of Trust Board members, staff, and community representatives. The visual below depicts the Strategic Planning process underway:



Figure 1 - Strategic Planning Process

¹ <u>CTAC Board Workshop Flipcharts and Post-Its</u> from February 23, 2022.

The Trust implements the *Results Based Accountability* framework, which is an approach to work collectively towards improving community-level child outcomes through partnership and funding strategies and programs that address these specific areas. Through this framework, Trust staff alongside providers routinely track progress through performance accountability through measures – how much, how well, and is anyone better off – developed for each program. Each funded program is aligned with a specific Trust goal and strategy. The Trust continues to monitor community-level indicators selected by the Technical Advisory Committee as well as other indicators of child well-being.

Figure 2 - Programmatic Planning Process





GOALS AND INDICATORS

CHILDREN'S TRUST	Alachua County Previous Value (Yr.)	Alachua County Most Recent Value (Yr.)	Change Between Years	State of Florida Most Recent Value
ALL CHILDREN ARE BORN HEALT	HY AND REMAIN	HEALTHY		
Low Birth Weight Live Births Under 2500 Grams	10.3% (2020) 18.0% of black births	10.4% (2021) 20.2% of black births	^	9.0% (2021) 14.4% of black births
Hospitalizations for Self-Inflicted Injuries Ages 12-18	149 (2019) rate per 100,000	142 (2020) rate per 100,000	\checkmark	71 (2020) rate per 100,000
Bacterial STDs Ages 14-19	3,569 (2019) rate per 100,000 (6,334 for black teens)	3,520 (2020) rate per 100,000 (7,362 for black teens)	\checkmark	2,416 (2020) rate per 100,000 (3,852 for black teens)
Child Food Insecurity Rate	19.9% (2020)	18.5% (2021)	$\mathbf{\vee}$	19.1% (2021)
ALL CHILDREN LEARN WHAT THE	Y NEED TO BE S	UCCESSFUL		
Children are Ready for Kindergarten Florida Kindergarten Readiness Screener (FLKRS)	58.4% (2020) 44.2% of black students	54.8% (2021) 35.4% of black students	\checkmark	50.0% (2021) 39.5% of black students
3rd Grade Reading Proficiency Florida Standards Assessment (FSA) English Language Arts	56.6% (2019) 31.8% of black students	52.5% (2021) 29.4% of black students	\checkmark	54.4% (2021) 36.7% of black students
8th Grade Reading Proficiency Florida Standards Assessment (FSA) English Language Arts	60.7% (2019) 31.2% of black students	57.8% (2021) 31.9% of black students	\checkmark	52.4% (2021) 36.0% of black students
High School Graduation Rates	90.4% (2020) 84.1% for black youth	86.6% (2021) 82.5% for black youth	\checkmark	90.1% (2021) 87.1% for black youth
ALL CHILDREN HAVE NURTURING	S, SUPPORTIVE C	CAREGIVERS AND	RELAT	IONSHIPS
Child Maltreatment Victims	3 666 (2020)	2 525 (2021)		856 642 (2024)

Child Maltreatment Victims	3,666 (2020) 48.4% black children	3,535 (2021) 46.6% black children	\sim	856,642 (2021) 30.7% black children
Youth Arrested	383 (2020) 301 (79%) black youth	311 (2021) 246 (79%) black youth	\sim	19,086 (2021) 8,792 (46%) black youth
Children in Out-of-Home Care Ages 0-17	278 (2020) 47.1% black children	292 (2021) 57.2% black children		22,488 (2020) 28.7% black children

ALL CHILDREN LIVE IN A SAFE COMMUNITY

Social Vulnerability Index	22nd percentile in overall vulnerability (2016)	24th percentile in overall vulnerability (2018)	^	unavailable
Child Maltreatment Findings for Inadequate Supervision	425 (2019)	390 (2020)	\checkmark	27,661 (2020)
Violent Crimes	662 (2019) rate per 100,000	749 (2020) rate per 100,000	^	383 (2020) rate per 100,000
Hospitalizations for Unintentional Non-Fatal Injuries Ages 0-14	125 (2019)	122 (2020)	\checkmark	4,790 (2020)

STRATEGIES

In Results-Based Accountability Framework (RBA), strategies are a set of cohesive actions with a reasonable chance to turn a curve or for improving a goal and indicator. RBA recognizes that it takes many aligned programs and strategies to change outcomes at the population level, including direct service efforts, policy and systems changes, and partnership and collaboration. Furthermore, the relationship between population accountability and performance accountability is one of contribution, not cause and effect.

The Trust continues to engage in activities that help create programming which produces results to improve local goals and indicators. First, the Pritzker Children's Initiative (PCI) has afforded the Trust the opportunity to work closely with early learning centers located throughout the county. During fiscal year 2022, 15 centers became the Trust's first cohort to graduate from the Business Leadership Institute (BLI) for Early Learning - Alachua County Masterclass. BLI was created as a joint effort between the Children's Trust of Alachua County, the Greater Gainesville Chamber of Commerce, and the Business Leadership Institute for Early Learning. Six of these centers are further participating in the Trust's Accreditation Academy to become Gold Seal Accredited within a 12-month period. This addresses one of the PCI goals to increase the number of children in high-quality childcare.

In February 2022, the Board endorsed the idea of a strategic planning process to update goals and priorities using data that is readily available and to source broad community input to better understand the needs and opportunities for change within the community. The information gained through this process will be used to develop a long-term funding strategy. The Steering Committee will recommend effective mechanisms for gathering information and guide the process for building the new strategic plan. The Steering Committee will work closely with an experienced consultant to help lead the process and write the plan.

To initiate this process, the Trust has executed a contract with Prismatic Services, Inc. to coordinate a county-wide Listening Project. The goal of the Listening Project is to ensure that 1). stakeholders have meaningful input into CTAC's strategic planning; 2). to reveal findings that will allow the Trust to develop the priorities and strategies to address the identified needs and gaps; 3). all while utilizing and mobilizing existing community strengths and resources to maximize the impact of Trust resources in addressing the needs of Alachua County residents. The Trust will utilize the data collected from the Listening Project to identify and focus efforts on priority issues impacting children birth to 18 years of age and develop materials and processes that can be used as part of ongoing efforts by the Trust to gather stakeholder input to inform short and long-term strategies and investments.

GOAL 1: ALL CHILDREN ARE BORN HEALTHY AND REMAIN HEALTHY

WHAT WORKS

- 1.1 Support maternal and child health
- 1.2 Support mental health and substance abuse prevention
- 1.3 Support physical health
- 1.4 Improve food security

GOAL 2: ALL CHILDREN CAN LEARN WHAT THEY NEED TO BE SUCCESSFUL

WHAT WORKS

- 2.1 Support professional development and capacity-building
- 2.2 Youth development
- 2.3 Literacy and academic supports
- 2.4 Improve capacity to support special needs
- 2.5 Career exploration and preparation

GOAL 3: ALL CHILDREN HAVE NURTURING AND SUPPORTIVE CAREGIVERS AND RELATIONSHIPS

WHAT WORKS

- 3.1 Support initiatives that connect families to resources
- 3.2 Improve family strengthening and supports

GOAL 4: ALL CHILDREN LIVE IN A SAFE COMMUNITY

WHAT WORKS

- 4.1 Injury prevention
- 4.2 Delinquency/truancy prevention
- 4.3 Violence prevention

FINANCIAL OVERVIEW

FINANCIAL ORGANIZATION

The Children's Trust of Alachua County is an independent special district established under County Ordinance 18-08 and approved by the electors of Alachua County voting in the November 6, 2018 election. CTAC is governed by a board of directors which consists of 10 members, including the Superintendent of Schools, a local School Board member, the Community Development Administrator from the Florida Department of Children and Families, one member of the Board of County Commissioners, a judge assigned to juvenile cases and the remaining five members are appointed by the Governor of Florida for four-year terms. CTAC operates in accordance with Section 125.901, Florida Statutes.

The Trust follows the standards promulgated by the Government Accounting Standards Board (GASB) Codification Section 2100, Defining the Financial Reporting Entity. The CTAC provides funding to various agencies, however, each agency is financially independent.

FUND STRUCTURE

During Fiscal Year 2023, the Trust will have 3 funds subject to budgetary appropriation included in the Adopted Budget. Funds are control structures that ensure that public funds are expended only on those activities authorized and within the amounts authorized. All funds are budgeted on a modified accrual basis which is the same method used for accounting of the governmental fund audited financial statements. The modified accrual basis recognizes receivables and payables (revenues and expenditures), as they are earned and incurred even if cash has not been received or paid out.

Funds are established to account for the different types of activities and legal restrictions that are associated with a particular government function. The use of funds and the budgeting, accounting, and auditing that are associated with this structure are governed by Florida Statutes and Generally Accepted Accounting Principles (GAAP), as determined by the Government Accounting Standards Board (GASB).

The Fiscal Year 2021 audited financial statement has three governmental funds, (1) general revenue, (2) special revenue and (3) capital projects fund. Fiscal Year 2022 has the same three governmental funds.

For Fiscal Year 2023, the Trust will use the following three funds to control its activities:

- 1. General Fund
- 2. Special Revenue Funds
- 3. Capital Projects Fund

FINANCIAL POLICIES

The CTAC has Budget Management Policies, Financial Management, and Investment Policies, which can be found in their entirety at <u>https://ctac.municipalcodeonline.com/</u>. A brief summary is provided below:

Budget Management

- A. CTAC is required to submit a balanced budget, defined as the total estimated receipts (including balances brought forward) equaling the total appropriations and reserves.
- B. Expenditures cannot legally exceed the total annual budgeted appropriations.
- C. CTAC's budget should include, when appropriate, personnel services, operating, capital outlay, grants and aids, and other uses categories.
- D. Appropriations are made at the Fund, Functional Category, and Object Classification (AKA "categories"; personnel services, operating expense, capital outlay, grants and aids, and "other use" expenses) levels.
- E. Budget amendments that change the fund's total appropriation, or transfers between Functions and/or Object Classifications, as defined by the Uniform Chart of Accounts (AKA Uniform Accounting System Manual for Florida Local Governments) require approval of the CTAC's board.

Fund Balance

- A. The financial reporting fund's Fund Balance shall be composed of non-spendable, restricted, committed, assigned, and unassigned amounts.
- B. The unassigned plus assigned fund balance at each fiscal year end shall not be less than 2 of the following year's projected operating revenue. In any fiscal year where CTAC is unable to maintain the minimum fund balance as required in this section, they shall reestablish the minimum amount in the following year. During the re-establishment period, CTAC shall not appropriate any amounts of such fund balance for the purpose of balancing the budget until the minimum is reached.

Reporting and Audits

- A. CTAC's accounting and financial reporting systems will be maintained in conformance with all state, federal, and local laws, as well as generally accepted accounting principles as required in Chapters 189 and 200, Florida Statutes.
- B. An annual audit will be performed by an independent public accounting firm, as required by Florida Statutes. The results of the audit and the audit opinion will be reported to the CTAC and included in CTAC's annual financial report.
- C. The CTAC will perform quarterly reviews to determine if the budgetary plan is being followed and if budgetary expectations are being achieved. Any problems discovered in this process will be corrected at the appropriate level of budgetary control.

Investment Policies

The objectives of CTAC's investment policies are to ensure:

- A. Safety of Principal. The primary objective of the Executive Director or designee's investment activities is the protection of CTAC's funds (preservation of capital). Investment transactions shall seek to keep capital losses to a minimum, whether they are from securities defaults or erosion of market value.
- **B.** Maintenance of Liquidity. The second highest priority is liquidity of funds. The Executive Director or designee's investment strategy will provide sufficient liquidity to meet the CTAC's reasonable anticipated cash flow requirements.
- **C. Return on Investment**. The third highest priority is income. The optimization of investment returns shall be secondary to the requirements for safety and liquidity. Return of investment is of least importance compared to the safety and liquidity objectives described above. However, return is attempted through active management where the Investment Advisor utilizes a total return strategy (which includes both realized and unrealized gains and losses in the portfolio). This total return strategy seeks to increase the value of the portfolio through reinvestment of income and capital gains. The core of investments is limited to relatively low-risk securities in anticipation of earning a fair return relative to the risk being assumed. Despite this, an Investment Advisor may trade to recognize a loss from time to time to achieve a perceived relative value based on its potential to enhance the total return of the portfolio.
- **D. Diversification**. CTAC will seek to control risks and diversify investments regarding specific security types, maturities, and financial institutions. Diversification is important to ensure that potential losses on individual securities do not exceed the income generated from the remainder of the portfolio.

BUDGET FORMAT

This Budget conforms to the Government Finance Officers Association of the United States and Canada's recommended budget format for municipal governments. The goal is that the budget functions as a policy document, financial plan, operations guide, and communications device.

ALL FUNDS OVERVIEW

The total Fiscal Year 2023 Tentative Budget expenditures are \$14,224,943. This represents a 52.43% increase from the Fiscal Year 2022 Amended Budget. The Fiscal Year 2022 Amended Budget includes CTAC-approved mid-year budget amendments and transfers. The Fiscal Year 2021 actual expenditures are provided.

Fund	2021 Actual Amount	2022 Adopted Budget	2022 Amended Budget	2023 Tentative Budget
001 - General Fund	3,909,487	8,249,047	9,149,047	12,085,057
101 - Grants and Awards	77,097	133,333	133,333	139,886
301 - Capital Project Fund		750,000	750,000	2,000,000
Expenditure Grand Totals:	3,986,584	8,432,380	9,332,380	14,224,943

Revenue All Funds

	2021 Actual Amount	2022 Adopted Budget	2022 Amended Budget	2023 Proposed Budget	2023 Tentative Budget
1 - Governmental Funds Revenue					
31 - TAXES	\$7,801,760.08	\$8,249,047.00	\$8,249,047.00	\$9,437,500.00	\$8,858,643.00
33 - Intergovernmental Revenue	\$75,000.00	\$0.00	\$0.00	\$0.00	\$0.00
34 - Charges for Services	\$0.00	\$0.00	\$0.00	\$0.00	\$0.00
36 - Miscellaneous Revenue	\$97,597.74	\$83,333.00	\$83,333.00	\$46,667.00	\$46,667.00
38 - Other Sources	\$352,879.48	\$100,000.00	\$1,000,000.00	\$1,417,416.00	\$5,319,633.00
Governmental Funds Totals	\$8,327,237.30	\$8,432,380.00	\$9,332,380.00	\$10,901,583.00	\$14,224,943.00
Revenue Grand Totals:	\$8,327,237.30	\$8,432,380.00	\$9,332,380.00	\$10,901,583.00	\$14,224,943.00
Expenditure Grand Totals:	\$0.00	\$0.00	\$0.00	\$0.00	\$0.00
Net Grand Totals:	\$8,327,237.30	\$8,432,380.00	\$9,332,380.00	\$10,901,583.00	\$14,224,943.00



Print Form



CERTIFICATION OF TAXABLE VALUE

DR-420 R. 5/12 Rule 12D-16.002 Florida Administrative Code Effective 11/12

Year :	2022		County : Alachua				
Principal Authority : CHILDREN'S TRUST of ALACHUA COUNTY CHILDREN'S TRUST of ALACHUA COUNTY							
SECTION I: COMPLETED BY PROPERTY APPRAISER							
1.	1. Current year taxable value of real property for operating purposes				\$ 17,803,297,102		
2.	Current year taxable value of personal property f	for operatin	g purposes	\$	1,	371,982,246	(2)
3.	Current year taxable value of centrally assessed p	property for	operating purposes	\$		32,533,943	(3)
4.	Current year gross taxable value for operating pu	urposes (Lir	e 1 plus Line 2 plus Line 3)	\$	19,	207,813,291	(4)
5.	Current year net new taxable value (Add new co improvements increasing assessed value by at le personal property value over 115% of the previo	east 100%, a	nnexations, and tangible	\$		541,679,313	(5)
6.	Current year adjusted taxable value (Line 4 minu	is Line 5)		\$	18,	666,133,978	(6)
7.	Prior year FINAL gross taxable value from prior y	/ear applical	ole Form DR-403 series	\$	17,	217,362,036	(7)
8.	Does the taxing authority include tax increment of worksheets (DR-420TIF) attached. If none, en		reas? If yes, enter number	T YES	V NO	Number 0	(8)
9.	 Does the taxing authority levy a voted debt service millage or a millage voted for 2 9. years or less under s. 9(b), Article VII, State Constitution? If yes, enter the number of DR-420DEBT, <i>Certification of Voted Debt Millage</i> forms attached. If none, enter 0 				r NO	Number 0	(9)
	Property Appraiser Certification I certify the taxable values above are						
	Property Appraiser Certification	l certify the	taxable values above are o	correct to t	he best o	f my knowled	lge.
SIGN	Property Appraiser Certification Signature of Property Appraiser:	l certify the	taxable values above are o	correct to t Date :	he best o	f my knowled	lge.
SIGN HERE		l certify the	taxable values above are o	1			lge.
HERE	Signature of Property Appraiser:		taxable values above are o	Date :			lge.
HERE	Signature of Property Appraiser: Electronically Certified by Property Appraiser	HORITY in FULL you	r taxing authority will be d	Date : 6/22/20 enied TRIM	22 11:5 certifica	6 AM	lge.
HERE	Signature of Property Appraiser: Electronically Certified by Property Appraiser TION II : COMPLETED BY TAXING AUT If this portion of the form is not completed i	HORITY in FULL you ege for the t	r taxing authority will be da ax year. If any line is not ap	Date : 6/22/20 enied TRIM	22 11:5 certifica nter -0	6 AM	lge. (10)
HERE SECT	Signature of Property Appraiser: Electronically Certified by Property Appraiser TION II : COMPLETED BY TAXING AUT If this portion of the form is not completed i possibly lose its millage levy privile Prior year operating millage levy (<i>If prior year mill</i>	HORITY in FULL your ege for the ta <i>lage was adj</i>	r taxing authority will be d ax year. If any line is not ap fusted then use adjusted	Date : 6/22/20 enied TRIM pplicable, er	22 11:5 certifica nter -0	6 AM tion and	
HERE SECT	Signature of Property Appraiser: Electronically Certified by Property Appraiser TON II : COMPLETED BY TAXING AUT If this portion of the form is not completed i possibly lose its millage levy privile Prior year operating millage levy (<i>If prior year mill</i> <i>millage from Form DR-422</i>)	HORITY in FULL your ege for the ta <i>lage was adj</i> d by Line 10, o	r taxing authority will be de ax year. If any line is not ap <i>fusted then use adjusted</i> divided by 1,000) n obligation measured by a	Date : 6/22/20 enied TRIM oplicable, er 0.50	22 11:5 certifica nter -0	6 AM tion and per \$1,000	(10)
HERE SECT 10. 11.	Signature of Property Appraiser: Electronically Certified by Property Appraiser TON II : COMPLETED BY TAXING AUT If this portion of the form is not completed i possibly lose its millage levy privile Prior year operating millage levy (<i>If prior year mill</i> <i>millage from Form DR-422</i>) Prior year ad valorem proceeds (<i>Line 7 multiplied</i> Amount, if any, paid or applied in prior year as a conse	HORITY in FULL you ge for the tailing a by Line 10, of equence of ar ine 7a for all D	r taxing authority will be de ax year. If any line is not ap fusted then use adjusted divided by 1,000) n obligation measured by a PR-420TIF forms)	Date : 6/22/20 enied TRIM oplicable, en 0.50 \$	22 11:5 certifica nter -0	6 AM tion and per \$1,000 8,608,681	(10)
HERE SECT 10. 11. 12.	Signature of Property Appraiser: Electronically Certified by Property Appraiser TION II : COMPLETED BY TAXING AUT If this portion of the form is not completed i possibly lose its millage levy privile Prior year operating millage levy (<i>If prior year mill</i> <i>millage from Form DR-422</i>) Prior year ad valorem proceeds (<i>Line 7 multiplied</i> Amount, if any, paid or applied in prior year as a conse dedicated increment value (<i>Sum of either Lines 6c or Li</i>	HORITY in FULL you ege for the ta lage was adj d by Line 10, o equence of ar ine 7a for all D 1 minus Line	r taxing authority will be de ax year. If any line is not ap <i>fusted then use adjusted</i> <i>divided by 1,000)</i> n obligation measured by a <i>DR-420TIF forms)</i>	Date : 6/22/20 enied TRIM pplicable, er 0.50 \$ \$	22 11:5 certifica nter -0	6 AM tion and per \$1,000 8,608,681 0	(10) (11) (12)
HERE SECT 10. 11. 12. 13.	Signature of Property Appraiser: Electronically Certified by Property Appraiser TON II : COMPLETED BY TAXING AUT If this portion of the form is not completed i possibly lose its millage levy privile Prior year operating millage levy (<i>If prior year millimillage from Form DR-422</i>) Prior year ad valorem proceeds (<i>Line 7 multiplied</i> Amount, if any, paid or applied in prior year as a conse dedicated increment value (<i>Sum of either Lines 6c or Li</i> Adjusted prior year ad valorem proceeds (<i>Line 1</i>)	HORITY in FULL your ege for the ta lage was adj d by Line 10, o equence of ar ine 7a for all D 1 minus Line 5b or Line 7e fo	r taxing authority will be de ax year. If any line is not ap <i>fusted then use adjusted</i> <i>divided by 1,000)</i> n obligation measured by a <i>DR-420TIF forms)</i>	Date : 6/22/20 enied TRIM oplicable, er 0.50 \$ \$ \$	22 11:5 certifica nter -0	6 AM tion and per \$1,000 8,608,681 0 8,608,681	(10) (11) (12) (13)
HERE SECT 10. 11. 12. 13. 14.	Signature of Property Appraiser: Electronically Certified by Property Appraiser TION II : COMPLETED BY TAXING AUT If this portion of the form is not completed i possibly lose its millage levy privile Prior year operating millage levy (<i>If prior year mill</i> <i>millage from Form DR-422</i>) Prior year ad valorem proceeds (<i>Line 7 multiplied</i> Amount, if any, paid or applied in prior year as a conse dedicated increment value (<i>Sum of either Lines 6c or Li</i> Adjusted prior year ad valorem proceeds (<i>Line 1</i> Dedicated increment value, if any (<i>Sum of either Line 6</i>	HORITY in FULL you age for the ta lage was adj 1 by Line 10, o equence of ar ine 7a for all D 1 minus Line 5b or Line 7e fo ts Line 14)	r taxing authority will be de ax year. If any line is not ap <i>iusted then use adjusted</i> <i>divided by 1,000)</i> n obligation measured by a <i>DR-420TIF forms)</i> 12) or all DR-420TIF forms)	Date : 6/22/20 enied TRIM oplicable, en 0.50 \$ \$ \$ \$	22 11:5 certifica nter -0 000	6 AM tion and per \$1,000 8,608,681 0 8,608,681 0	(10) (11) (12) (13) (14)
HERE SECT 10. 11. 12. 13. 14. 15.	Signature of Property Appraiser: Electronically Certified by Property Appraiser TON II : COMPLETED BY TAXING AUT If this portion of the form is not completed i possibly lose its millage levy privile Prior year operating millage levy (<i>If prior year mill</i> <i>millage from Form DR-422</i>) Prior year ad valorem proceeds (<i>Line 7 multiplied</i> Amount, if any, paid or applied in prior year as a conse dedicated increment value (<i>Sum of either Lines 6c or Li</i> Adjusted prior year ad valorem proceeds (<i>Line 1</i> Dedicated increment value, if any (<i>Sum of either Line 6</i> Adjusted current year taxable value (<i>Line 6 minu</i>	HORITY in FULL you age for the ta lage was adj 1 by Line 10, o equence of ar ine 7a for all D 1 minus Line 5b or Line 7e fo ts Line 14)	r taxing authority will be de ax year. If any line is not ap <i>iusted then use adjusted</i> <i>divided by 1,000)</i> n obligation measured by a <i>DR-420TIF forms)</i> 12) or all DR-420TIF forms)	Date : 6/22/20 enied TRIM oplicable, en 0.50 \$ \$ \$ \$ \$ \$	22 11:5 certifica nter -0 000 18, 512	6 AM tion and per \$1,000 8,608,681 0 8,608,681 0 666,133,978	 (10) (11) (12) (13) (14) (15)

DR-420 R. 5/12

									Page 2
19.	Т	YPE of principa	al authority (check	one)	unty	~		t Special District	(19)
				Mi	inicipality		Water Manag	gement District	
20.	A	pplicable taxir	ng authority (checl	k one) 🖌 🖌 Pri	ncipal Authority		Dependent S	Special District	(20)
				MS	TU		Water Manag	gement District Basin	
21.	ls	millage levied	in more than one co	unty? (check one) 🗌 Yes	~	No		(21)
		DEPENDENT	SPECIAL DISTRIC	TS AND MSTUs	STOP	ST	FOP HERE ·	- SIGN AND SUBN	ЛIT
22.		endent special dist	l prior year ad valorem p ricts, and MSTUs levying			2-420	\$	8,608,681	(22)
23.	Curi	rent year aggrega	ate rolled-back rate (Li	ne 22 divided by Lin	e 15, multiplied by	1,000)	0.461	2 per \$1,000	(23)
24.	Curi	rent year aggrega	ate rolled-back taxes (Line 4 multiplied by	Line 23, divided by	1,000)	\$	8,858,643	(24)
	Enter total of all operating ad valorem taxes proposed to be levied by the principal						8,858,643	(25)	
26.		rent year propose ,000)	ed aggregate millage r	ate (Line 25 divided	by Line 4, multiplie	ed	0.461	2 per \$1,000	(26)
27.		rent year propose 23, <mark>minus 1</mark> , mi	ed rate as a percent ch ultiplied by 100)	ange of rolled-bacl	k rate (<i>Line 26 divid</i>	led by		0.00 %	(27)
		rst public get hearing	Date : 9/12/2022	Time : 5:01 PM EST	Place : 801 NW 5th A	venue;	Suite 200, Ga	ainesville, Florida 3260)1
	S	Taxing Auth	ority Certification	The millages co	-	rovisio		est of my knowledg 065 and the provision	
(Signature of Chief Administrative Offic G			cer :			Date :		
	N	Title :					and Contact Title : Executive Director		
H	-1	Colin Murphy, E	xecutive Director						
	E R	Mailing Address P.O. Box 5669	:		Physical Add 802 NW 5th		uite 100		
	E	City, State, Zip :			Phone Num	ber :		Fax Number :	
	City, State, Zip : Gainesville, Florida 32601				352-374-1830 352-374-1831				

Annual Budget by Object Report

	2021 Actual Amount	2022 Adopted Budget	2022 Amended Budget	2023 Proposed Budget	2023 Tentative Budget
1 - Governmental Funds Expenditures					
10 - Personnel Services	\$649,418.30	\$1,056,387.00	\$1,056,387.00	\$1,317,098.00	\$1,441,966.00
20 - Operating Expenses	\$720,542.72	\$1,199,226.00	\$1,199,226.00	\$1,292,060.00	\$1,353,196.00
30 - Capital Outlay	\$0.00	\$0.00	\$93,599.00	\$0.00	\$2,000,000.00
50 - Grants and Aid	\$2,277,956.95	\$5,014,315.00	\$5,914,315.00	\$7,773,302.00	\$7,773,302.00
60 - Other Uses	\$338,667.00	\$1,162,452.00	\$1,068,853.00	\$519,123.00	\$1,656,479.00
Revenue Totals:	\$8,327,237.30	\$8,432,380.00	\$9,332,380.00	\$10,901,583.00	\$14,224,943.00
Expenditure Totals	\$3,986,584.97	\$8,432,380.00	\$9,332,380.00	\$10,901,583.00	\$14,224,943.00
Governmental Funds Totals	\$4,340,652.33	\$0.00	\$0.00	\$0.00	\$0.00
Expenditure Grand Totals:	\$3,986,584.97				
Net Grand Totals:	\$4,340,652.33	\$0.00	\$0.00	\$0.00	\$0.00

Annual Budget by Function Report

	2021 Actual Amount	2022 Adopted Budget	2022 Amended Budget	2023 Proposed Budget	2023 Tentative Budget
Fund: 001 - General Fund					
Expenditures 51 - General Government	\$922,540.80	\$1,092,700.00	\$1,092,700.00	\$1,366,857.00	\$1,504,041.00
56 - Human Services	\$2,648,279.70	\$6,406,347.00	\$7.306.347.00	\$9,401,463.00	\$9,575,779.00
58 - Other Uses	\$338,667.00	\$750,000.00	\$750,000.00	\$0.00	\$1,005,237.00
Expenditure Totals	\$3,909,487.50	\$8,249,047.00	\$9,149,047.00	\$10,768,320.00	\$12,085,057.00
Fund Total: General Fund	(\$3,909,487.50)	(\$8,249,047.00)	(\$9,149,047.00)	(\$10,768,320.00)	(\$12,085,057.00)
Fund: 101 - Grants and Awards Expenditures					
56 - Human Services	\$77,097.47	\$133,333.00	\$133,333.00	\$133,263.00	\$139,886.00
Expenditure Totals	\$77,097.47	\$133,333.00	\$133,333.00	\$133,263.00	\$139,886.00
Fund Total: Grants and Awards	(\$77,097.47)	(\$133,333.00)	(\$133,333.00)	(\$133,263.00)	(\$139,886.00)
Fund: 301 - Capital Project Fund Expenditures					
56 - Human Services	\$0.00	\$50,000.00	\$50,000.00	\$0.00	\$2,000,000.00
Expenditure Totals	\$0.00	\$50,000.00	\$50,000.00	\$0.00	\$2,000,000.00
Fund Total: Capital Project Fund	\$0.00	(\$50,000.00)	(\$50,000.00)	\$0.00	(\$2,000,000.00)
Revenue Grand Totals:	\$0.00	\$0.00	\$0.00	\$0.00	\$0.00
Expenditure Grand Totals:	\$3,986,584.97	\$8,432,380.00	\$9,332,380.00	\$10,901,583.00	\$14,224,943.00
Net Grand Totals:	(\$3,986,584.97)	(\$8,432,380.00)	(\$9,332,380.00)	(\$10,901,583.00)	(\$14,224,943.00)

Expense Annual Budget by Function Report

	2021 Actual Amount	2022 Adopted Budget	2022 Amended Budget	2023 Proposed Budget	2023 CEO Tentative Budget
Fund: 001 - General Fund					
Expenditures 56 - Human Services 001.15.1500.569 - General Fund,Children's Trust,Children's Trust Services,Other Human Services	\$2,648,279.70	\$6,406,347.00	\$7,306,347.00	\$9,345,963.00	\$9,520,279.00
001.15.1510.569 - General Fund,Children's Trust,Building,Other Human Services	\$0.00	\$0.00	\$0.00	\$55,500.00	\$55,500.00
56 - Human Services Totals:	\$2,648,279.70	\$6,406,347.00	\$7,306,347.00	\$9,401,463.00	\$9,575,779.00
51 - General Government 001.15.1500.511 - General Fund,Children's Trust,Children's Trust Services,Legislative	\$38,411.64	\$64,900.00	\$64,900.00	\$102,944.00	\$158,280.00
001.15.1500.512 - General Fund,Children's Trust,Children's Trust Services,Executive	\$294,289.07	\$180,268.00	\$180,268.00	\$215,847.00	\$213,599.00
001.15.1500.513 - General Fund,Children's Trust,Children's Trust Services,Financial & Administrative	\$535,631.42	\$812,532.00	\$812,532.00	\$990,646.00	\$1,074,742.00
001.15.1500.514 - General Fund,Children's Trust,Children's Trust Services,Legal Counsel	\$54,208.67	\$35,000.00	\$35,000.00	\$27,000.00	\$27,000.00
001.15.1510.512 - General Fund,Children's Trust,Building,Executive	\$0.00	\$0.00	\$0.00	\$30,420.00	\$30,420.00
51 - General Government Totals:	\$922,540.80	\$1,092,700.00	\$1,092,700.00	\$1,366,857.00	\$1,504,041.00
58 - Other Uses 001.15.1500.581 - General Fund,Children's Trust,Children's Trust Services,Interfund Transfers Out	\$338,667.00	\$750,000.00	\$750,000.00	\$0.00	\$1,005,237.00
58 - Other Uses Totals:	\$338,667.00	\$750,000.00	\$750,000.00	\$0.00	\$1,005,237.00
Fund Total: General Fund	(\$3,909,487.50)	(\$8,249,047.00)	(\$9,149,047.00)	(\$10,768,320.00)	(\$12,085,057.00)
Fund: 101 - Grants and Awards Expenditures 56 - Human Services					
101.15.1500.569 - Grants and Awards,Children's Trust,Children's Trust Services,Other Human Services	\$77,097.47	\$133,333.00	\$133,333.00	\$133,263.00	\$139,886.00
56 - Human Services Totals:	\$77,097.47	\$133,333.00	\$133,333.00	\$133,263.00	\$139,886.00
Fund Total: Grants and Awards	(\$77,097.47)	(\$133,333.00)	(\$133,333.00)	(\$133,263.00)	(\$139,886.00)
Fund: 301 - Capital Project Fund Expenditures 56 - Human Services					
301.15.1500.569 - Capital Project Fund,Children's Trust,Children's Trust Services,Other Human Services	\$0.00	\$50,000.00	\$50,000.00	\$0.00	\$2,000,000.00
56 - Human Services Totals:	\$0.00	\$50,000.00	\$50,000.00	\$0.00	\$2,000,000.00
Fund Total: Capital Project Fund	\$0.00	(\$50,000.00)	(\$50,000.00)	\$0.00	(\$2,000,000.00)
Revenue Grand Totals:	\$0.00	\$0.00	\$0.00	\$0.00	\$0.00
Expenditure Grand Totals:	\$3,986,584.97	\$8,432,380.00	\$9,332,380.00	\$10,901,583.00	\$14,224,943.00
Net Grand Totals:	(\$3,986,584.97)	(\$8,432,380.00)	(\$9,332,380.00)	(\$10,901,583.00)	(\$14,224,943.00)

DATE RESPONSIBILITY		ACTION			
Monday, March 14	Finance Department	Send out email to all staff stating that budget requests are due by March 25, 2022.			
Monday, March 21	Executive Director Finance Department	Lead meeting of all staff to discuss overall budget, departmental funding, and new FTE positions for Fiscal Year 2023.			
Monday, May 23	Executive Director Finance Department	Presentation of proposed budget to the Board of the Trust.			
Wednesday, June 1	Alachua County Property Appraiser	Delivery of the total assessed value of non-exempt property in Alachua County.			
Monday, June 13	Board of the Trust	Approval of two Truth in Millage Resolutions - 1) A resolution setting the Proposed Millage Rate, setting the date, time and place of the Public Hearings to consider the proposed millage rate and tentative budget; 2) A resolution adopting a tentative written budget for Fiscal Year 2023.			
Friday, July 1	Alachua County Property Appraiser	<i>Certification of the taxable value to each taxing authority on the Certification of Taxable Value (Form DR-420).</i>			
Friday, July 1	Executive Director	Submission of a tentative annual budget to the Alachua County Board of County Commissioners.			
Friday, July 29	Executive Director	No later than August 4, 2022, (within 35 days after the Certification of Taxable Value), each taxing authority must inform the Alachua County Property Appraiser of the prior year millage rate, the current year proposed millage rate, the current year rolled-back rate, and the date, time, and meeting place of the first required tentative budget hearing.			
Tuesday, August 2	School Board of Alachua County	School Board of Alachua County first public budget hearing.			
Tuesday, August 23	Alachua County Property Appraiser	No later than August 24, 2022, (within 55 days after the Certification of Taxable Value), the Alachua County Property Appraiser must send the Truth in Millage notification to all property owners in Alachua County.			
Thursday, September 1	Communications Manager	Pursuant to F.S. 200.065, the tentative budget must be posted on the authority's official website at least two days before the budget hearing and must remain on the website for at least 45 days.			
Tuesday, September 6	School Board of Alachua County	School Board of Alachua County second public budget hearing.			
Monday, September 12	Board of the Trust	First public hearing of the proposed millage rate and the tentative budget. (Hearing dates with July 1 Certification - No sooner than Sept. 3 and no later than Sept. 18)			
Tuesday, September 13	Alachua County Board of County Commissioners	Alachua County Board of County Commissioners first public budget hearing.			
Thursday, September 22	Clerk of the Trust	Advertisement of final hearing posted two to five days before the final hearing. Notice of Proposed Tax Increase <u>OR</u> Notice of Budget Hearin <u>g AND</u> Budget Summary.			

DATE	RESPONSIBILITY	ACTION
Thursday, September 22	Communications Manager	Preliminary adopted budget posted on the authority's official website at least two days before the final budget hearing.
Monday, September 26	Board of the Trust	Second public hearing of the final millage rate and the final adopted budget. This must be held within 15 days following the first hearing.
Tuesday, September 27	Alachua County Board of County Commissioners	Alachua County Board of County Commissioners second public budget hearing.
Friday, September 30	Finance Department	The taxing authority must forward the resolution adopting the final millage rate to the Alachua County Property Appraiser, the Alachua County Tax Collector, and the Florida Department of Revenue within three days of the final hearing. Receipt of the resolution is the official notification of the final millage rate.
Friday, October 7	Clerk of the Trust Finance Department	 Within 30 days of the final hearing, each taxing authority must complete and submit the following forms to the Florida Department of Revenue: Certification of Compliance (Form DR-487) Provide proof of publication for all newspaper advertisements. Provide the entire page from each newspaper advertisement including the Budget Summary advertisement and the Notice of Proposed Tax Increase or Budget Hearing Advertisement. Submit the authority's resolution adopting the final millage rate, with percent change of rolled-back rate shown and the resolution adopting the final budget, indicating order of adoption. Vote Record for Final Adoption of Millage Levy (Form DR-487V) A copy of the Certification of Final Taxable Value (Form DR-422)
Monday, October 24	Communications Manager	The final adopted budget must be posted on the authority's official website within 30 days after the adoption and must remain on the website for at least two years.
Monday, October 31	Clerk of the Trust	Return original copy of the complete Certification of Final Taxable Value (Form DR-422) to the Alachua County Property Appraiser.
October - December	Executive Director	The governing body of the authority, pursuant to F.S. 189.016(6) citing F.S. 200.065, dictates that any budget amendment that increases or decreases the overall budget after 60 days of the passing of the final budget, must be passed by resolution, posted on the website within 5 days and remain there for two years.

APPENDIX A - PROGRAM FUNDING

DAL 1: ALL CHILDREN ARE BORN HEALTHY AND REMAIN HEALTHY STRATEGY 1.1 SUPPORT MATERNAL AND CHILD HEALTH		\$	1,000,0
Unallocated		\$	312,294
PROGRAM	AGENCY	Pro	posed Fund
MATERNAL FAMILY PARTNER	Healthy Start of North Central Florida, Inc.	\$	75,0
NEWBORN HOME VISITING PROGRAM	Healthy Start of North Central Florida, Inc.	\$	400,0
STRATEGY 1.2 SUPPORT MENTAL HEALTH AND SUBSTANCE ABUSE PREVENTION			
DD000 MM			
PROGRAM REACH COMMUNITY COUNSELING SERVICES FOR ADOLESCENT GIRLS	AGENCY PACE Center for Girls Inc.	\$	posed Fund 75,0
YOUTH MENTAL HEALTH SUPPORT DURING AFTERSCHOOL AND SUMMER	Partners in Adolescent Lifestyle Support (PALS) THRIVE (A University of Florida	Ŷ	, 5,6
PROGRAMMING	Health Program) Shands Teaching Hospital	\$	75,0
STRATEGY 1.3 SUPPORT PHYSICAL HEALTH			
PROGRAM	AGENCY		posed Fund
WELLNESS COORINATOR @ HOWARD BISHOP MS *	Children's Home Society of Florida	\$	62,7
STRATEGY 1.4 IMPROVE FOOD SECURITY			
PROGRAM	AGENCY	Pro	posed Fund
AL 2: ALL CHILDREN CAN LEARN WHAT THEY NEED TO BE SUCCESSFUL STRATEGY 2.1 SUPPORT PROFESSIONAL DEVELOPMENT AND CAPACITY-BUILDIN	-	\$	4,594,9
STRATEGY 2.1 SUPPORT PROFESSIONAL DEVELOPMENT AND CAPACITY-BUILDIN	6		
PROGRAM	AGENCY		posed Fund
TRANSFORMATIVE PROFESSIONAL DEVELOPMENT	Early Learning Coalition of Alachua County	\$	248,0
V'LOCITY MASTER CLASS SERIES ACCREDITATION ACADEMY	Business Leadership Institute for Early Learning	\$ \$	90,0 300,0
PHILANTHROPY HUB	Business Leadership Institute for Early Learning Community Foundation of North Central Florida	\$ \$	300, 8,
TRATEGY 2.2 EXPAND ACCESS TO HIGH QUALITY CHILDCARE, AFTERSCHOOL, AF			
		_	
PROGRAM	AGENCY Currently Funded Programs	<u>Pro</u> \$	posed Fund 1,000,
Total Afterschool Allocation Total Summer Allocation (Camps & Enrichment Providers)	Currently Funded Programs Currently Funded Programs	\$ \$	2,000,
SUMMER PROGRAMMING (FREEDOM SCHOOL)	UF - College of Education Collaborative for Equity in Education	\$	2,000, 60,
TRATEGY 2.3 SUPPORT LITERACY AND OTHER ACADEMIC SUPPORTS			
PROGRAM	AGENCY	Pro	posed Fund
DOLLY PARTON IMAGINATION LIBRARY	Gainesville Thrive	\$	14,
THE BRIDGE COMMUNITY CENTER LITERACY PROGRAM	Vineyard Christian Fellowship of Gainesville, FL	\$	42,
OPERATION FULL STEAM*	Cade Museum	\$	33,
STRATEGY 2.4 IMPROVE CAPACITY TO SUPPORT SPECIAL NEEDS			
PROGRAM	AGENCY	Pro	posed Fund
STRATEGY 2.5 SUPPORT CAREER EXPLORATION AND PREPARATION			
PROGRAM	AGENCY	Pro	posed Fund
TEENSWORK ALACHUA	TBD	\$	125,
TEENSWORK ALACHUA	TBD TBD	\$ \$	125,
TEENSWORK ALACHUA TEENSWORK ALACHUA	TBD	ş Ş	250, 250,
NEW TECH NOW STE2AM ENGINE PROGRAM	New Technology Made Simple Now, Inc.	ې \$	250, 47,
L 3: ALL CHILDREN HAVE NURTURING AND SUPPORTIVE CAREGIVERS AND REL TRATEGY 3.1 SUPPPORT INITIATIVES THAT CONNECT FAMILIES TO RESOURCES inallocated	A TIONSHIPS	\$ \$	1,000, 505,00
PROGRAM RFP 2021-07 HELP ME GROW ALACHUA	AGENCY Children's Home Society of Florida	<u>Pro</u> \$	posed Fund 220,
FAMILY RESOURCE CENTERS/COMMUNITY NAVIGATORS	Partnership for Strong Families	\$	200,
TRATEGY 3.2 IMPROVE FAMILY STRENGTHENING AND SUPPORTS			
PROGRAM	AGENCY	Pro	posed Fund
PROJECT YOUTHBUILD PARENTING PROGRAM	FL Institute for Workforce Innovation, Inc. d/b/a Project YouthBuild	\$	75,
AL 4: ALL CHILDREN LIVE IN A SAFE COMMUNITY		\$	1,000,
TRATEGY 4.1 SUPPPORT INJURY PREVENTION Inallocated		\$	924,94
PROGRAM	AGENCY	Pro	posed Fund
TRATEGY 4.2 SUPPPORT INITIATIVES THAT PREVENT DELINQUENCY/TRUANCY			
	AGENCY	D	nored Free
PROGRAM BIG BROTHERS BIG SISTERS OF ALACHUA COUNTY	AGENCY Big Brothers Big Sisters of Tampa Bay, Inc.	\$	posed Fund 29,5
STRATEGY 4.3 SUPPPORT VIOLENCE PREVENTION INITITATIVES			
PROGRAM	AGENCY	Pro	posed Fund
PEACEFUL PATHS INCREASING SERVICE VOLUME	Peaceful Paths, Inc.	\$	27,
MIDNIGHT YOUTH BASKETBALL	City of Gainesville	\$	18,
	SPONSORSHIPS	\$	25,0
		~	
	REIMAGINE GAINESVILLE 26 MATCH* (a total of \$200,000 allocated)		50, 103,













Location: 802 NW 5th Ave, Suite 100 Gainesville, FL 32601 Mailing: P.O. Box 5669 Gainesville, FL 32627 Phone: 352-374-1830 childrenstrustofalachuacounty.us